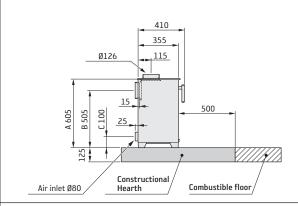
Installation distances

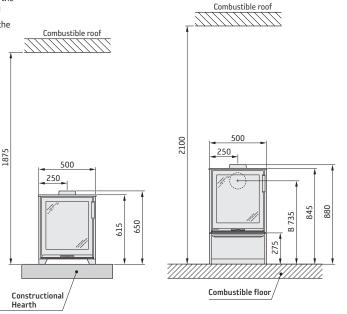
C210

The minimum distance in front of the stove opening to combustible parts of the building or interior decoration must be at least $1,4\,\mathrm{m}.$

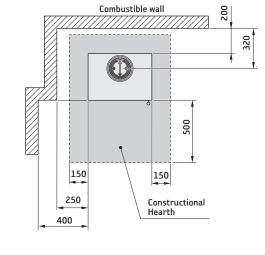
The dimension diagrams only show the minimum permitted installation distances for the stove. When connecting to a steel flue, also note the safety distance requirements of the flue. The safety distance between an uninsulated flue and a combustible part of the building should be at least 500 mm.

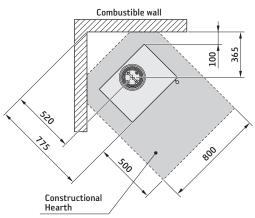
- A = height from floor to chimney connection upwards
- B = height from floor to c/c chimney connection rear
- C = height from floor to air inlet





INSTALLATION AGAINST COMBUSTIBLE WALLS

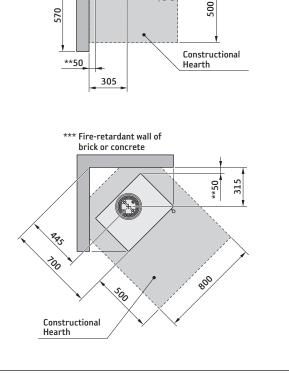




INSTALLATION AGAINST FIREWALLS

150

*** Fire-retardant wall of brick or concrete



- ** To prevent discolouration of painted non-flammable walls we recommend that the same side distance as to combustible walls is used.
- *** Example of an approved firewall is 120 mm solid brick or 100 mm aerated concrete.